

# 5 x 20mm Fuses

# GDC Series, Time-Delay, Glass Tube

#### Description

- Time-delay, low breaking capacity
- Optional axial leads available
- 5 x 20mm physical size
- · Glass tube, nickel-plated brass endcap construction
- Designed to IEC 60127-2 (32mA-10A)

Electrical Characteristics							
	2.1 I <sub>n</sub>	2.75 l <sub>n</sub>		4 I <sub>n</sub>		10 I <sub>n</sub>	
I <sub>n</sub>	max	min	max	min	max	min	max
32mA-100mA	2 min	200 ms	10 sec	40 ms	3 sec	10 ms	300 ms
125mA-6.3A	2 min	600 ms	10 sec	150 ms	3 sec	20 ms	300 ms

## **Agency Information**

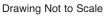
- cURus Recognition: Guide JDYX2/JDYX8, File E19180
- IMQ Approval: File E1921, CA03.00530
- MITI/JET: File JET1641-31003-1005

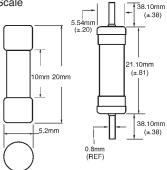
#### Ordering

- · Specify packaging, product, and option code
- With TR2 packaging code, lead wire length is 19.05mm



# **Dimensions - mm**

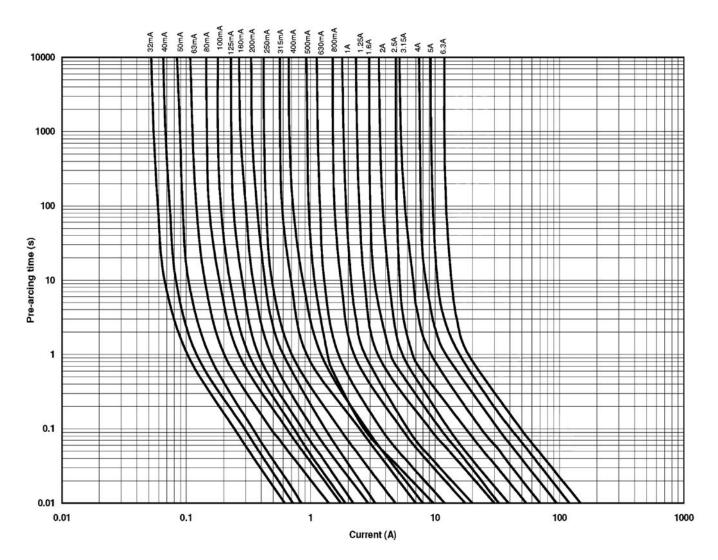




Specifications								
Product Code	Voltage Rating	Interrupting Rating (amps) at Rated Voltage (50Hz)	Typical DCTypicalCold ResistanceMelting I²t		Typical Voltage	Agency Approvals		
	Vac	Vac	<b>(</b> Ω <b>)</b> *	(amps)	Drop (mV)‡	cURus	IMQ	MITI/JET
GDC-32mA	250	35	21.0	0.0051	1050	Х	Х	
GDC-40mA	250	35	13.90	0.0072	920	Х	Х	
GDC-50mA	250	35	9.24	0.0095	800	X	Х	
GDC-63mA	250	35	6.96	0.021	760	X	Х	
GDC-80mA	250	35	4.42	0.038	580	Х	Х	
GDC-100mA	250	35	2.80	0.045	490	Х	Х	
GDC-125mA	250	35	1.97	0.063	390	X	Х	
GDC-160mA	250	35	1.27	0.093	320	Х	Х	
GDC-200mA	250	35	1.00	0.114	340	X	Х	
GDC-250mA	250	35	0.640	0.265	270	X	Х	
GDC-315mA	250	35	0.450	0.621	250	X	Х	
GDC-400mA	250	35	0.31	0.872	210	X	Х	
GDC-500mA	250	35	0.183	0.827	140	X	Х	
GDC-630mA	250	35	0.186	1.33	150	X	Х	
GDC-800mA	250	35	0.129	2.78	75	X	Х	
GDC-1A	250	35	0.0757	6.45	87.5	X	Х	Х
GDC-1.25A	250	35	0.060	10.05	86	X	Х	Х
GDC-1.6A	250	35	0.0425	21.7	82	X	Х	Х
GDC-2A	250	35	0.03325	31.6	77	Х	Х	Х
GDC-2.5A	250	35	0.0255	59.4	72.5	Х	Х	Х
GDC-3.15A	250	35	0.0185	96.4	68.5	X	Х	Х
GDC-4A	250	40	0.0139	71.8	67	Х	Х	Х
GDC-5A	250	50	0.00985	142.5	60.5	Х	Х	Х
GDC-6.3A	250	63	0.0071	237.6	54	X	X	Х

DC Cold Resistance (measured at <10% of rated current) Typical Voltage Drop (voltage drop was measured at 20°C ambient temperature at rated current) ‡

### Nominal Time-Current Characterisitics of GDC



Packaging Code				
Packaging Code Prefix	Description			
BK-	100 fuses packed into a cardboard carton			
BK1-	1,000 fuses packed into a poly bag			
TR2-	1,500 fuses packed into tape on a reel (19.05mm lead wire length)			
Option Code				
Option Code	Description			
V	Axial leads - copper tinned wire with nickel plated brass endcaps			

The only controlled copy of this Data Sheet is the electronic read-only version located on the Cooper Bussmann Network Drive. All other copies of this document are by definition uncontrolled. This bulletin is intended to clearly present comprehensive product data and provide technical information that will help the end user with design applications. Cooper Bussmann reserves the right, without notice, to change design or construction of any products and to discontinue or limit distribution of any products. Cooper Bussmann also reserves the right to change or update, without notice, any technical information contained in this bulletin. Once a product has been selected, it should be tested by the user in all possible applications.

Life Support Policy: Cooper Bussmann does not authorize the use of any of its products for use in life support devices or systems without the express written approval of an officer of the Company. Life support systems are devices which support or sustain life, and whose failure to perform, when properly used in accordance with instructions for use provided in the labeling, can be reasonably expected to result in significant injury to the user.

© 2009 Cooper Bussmann St. Louis, MO 63178 www.cooperbussmann.com







**COOPER** Bussmann

**PowerStor**®