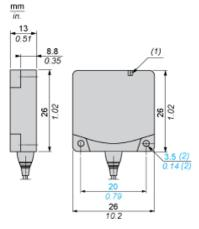
### Product data sheet **Dimensions Drawings**

# XS7E1A1DAL2

### **Dimensions**



- LED For CHC type screws (1) (2)

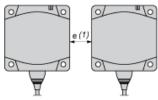
# Product data sheet Mounting and Clearance

## XS7E1A1DAL2

### Setting-up

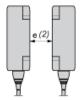
### Minimum Mounting Distances (mm)

Side by Side



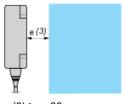
e (1) ≥ 30

Face to Face



e (2) ≥ 72

Facing a Metal Object



e (3) ≥ 30