SIEMENS

Product data sheet 3RH1921-1FA22





General technical data:		
product brand name		SIRIUS
Suitability for use		Contactor relay and power contactor
Protection class IP / on the front		IP20
Ambient temperature		
during storage	°C	-55 + 80
during operation	°C	-25 +60
Mechanical service life (switching cycles)		
• typical		10,000,000
Electrical endurance (switching cycles) / at AC-15 / at 230 V		
• typical		200,000
Contact reliability		one incorrect switching operation of 100 million switching operations (17 V, 5 mA)
Contact reliability / of the auxiliary contacts		1 faulty switching per 100 million (17 V, 1 mA)
Insulation voltage / with degree of pollution 3		
Rated value	V	690
Surge voltage resistance		
Rated value	kV	6

Auxiliary circuit:	
Number of NC contacts / for auxiliary contacts	

• instantaneous contact		2
Number of NO contacts / for auxiliary contacts		
• instantaneous contact		2
Operating current / of the auxiliary contacts / at AC-12		
• at 24 V	Α	10
• at 230 V	Α	10
• maximum	Α	10
Operating current		
of the auxiliary contacts		
• at AC-14		
• at 125 V	Α	6
• at 250 V	Α	6
• at AC-15		
• at 24 V	Α	6
• at 230 V	Α	6
• at 400 V	Α	3
• at AC-15 / at 690 V	Α	1
Operating current		
• with 2 current paths in series / at DC-12		
• at 24 V / Rated value	Α	10
• at 60 V / Rated value	Α	10
• at 110 V / Rated value	Α	4
• at 220 V / Rated value	Α	2
• at 440 V / Rated value	Α	1.3
• at 600 V / Rated value	Α	0.65
• with 3 current paths in series / at DC-12		
• at 24 V / Rated value	Α	10
• at 60 V / Rated value	Α	10
• at 110 V / Rated value	Α	10
• at 220 V / Rated value	Α	3.6
• at 440 V / Rated value	Α	2.5
• at 600 V / Rated value	A	1.8
Operating current		
of the auxiliary contacts / at DC-13		
• at 24 V	Α	6
• at 60 V	Α	2
• at 110 V	Α	1
• at 220 V	Α	0.3
• with 2 current paths in series / at DC-13		
• at 24 V / Rated value	Α	10

at 60 V / Rated value	Α	3.5
• at 110 V / Rated value	Α	1.3
• at 220 V / Rated value	Α	0.9
• at 440 V / Rated value	Α	0.2
• at 600 V / Rated value	Α	0.1
• with 3 current paths in series / at DC-13		
• at 24 V / Rated value	Α	10
• at 60 V / Rated value	Α	4.7
• at 110 V / Rated value	Α	3
• at 220 V / Rated value	Α	1.2
• at 440 V / Rated value	Α	0.5
• at 600 V / Rated value	Α	0.26

Installation/ mounting/ dimensions:		
Mounting type		snap-on mounting
Width	mm	44
Height	mm	38
Depth	mm	51

Connections/ terminals:	
Design of the electrical connection	
for auxiliary and control current circuit	screw-type terminals
Type of connectable conductor cross-section	
for auxiliary contacts	
• finely stranded	
• with core end processing	2x (0.5 1.5 mm²), 2x (0.75 2.5 mm²)
• for AWG conductors / for auxiliary contacts	2x (20 16), 2x (18 14)

Safety:	
Product function / Mirror contact acc. to IEC 60947-4-1	Yes
• Note	with 3RT1
Product function / positively driven operation acc. to IEC 60947-5-1	No

Certificates/ approvals:

General Product Approval

Functional Safety / Safety of Machinery Declaration of Conformity





Type Examination



Test Certificates

Special Test Certificate Type Test
Certificates/Test
Report

Shipping Approval







GL







other

Environmental Confirmations

Further information:

Information- and Downloadcenter (Catalogs, Brochures,...)

http://www.siemens.com/industrial-controls/catalogs

Industry Mall (Online ordering system)

http://www.siemens.com/industrial-controls/mall

Cax online generator

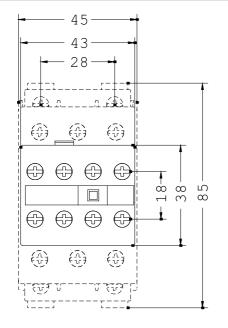
http://www.siemens.com/cax

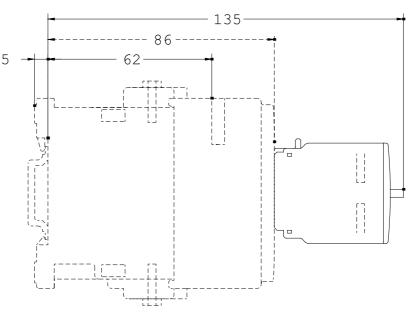
Service&Support (Manuals, Certificates, Characteristics, FAQs,...)

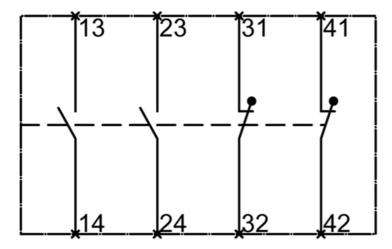
http://support.automation.siemens.com/WW/view/en/3RH1921-1FA22/all

 $Image\ database\ (product\ images,\ 2D\ dimension\ drawings,\ 3D\ models,\ device\ circuit\ diagrams,\ ...)$

http://www.automation.siemens.com/bilddb/cax_en.aspx?mlfb=3RH1921-1FA22







last change: Nov 22, 2014